

LEASE OVERVIEW

AVAILABLE SF: +/- **2,724**

LEASE RATE: \$13.00

BASE MONTHLY RENT: \$2,951

BUILDING CLASS: B

YEAR BUILT: 1970

ZONING: M-1

MARKET: Albuquerque

SUB MARKET: Northeast

CROSS STREETS:

Candelaria & Princeton

PROPERTY DESCRIPTION

On Princeton just between Comanche and Candelaria, easy access to I-25. With +/- 2,724 SF available this industrial space is a great opportunity.

PROPERTY HIGHLIGHTS

- Comcast Available
- 12' Overhead Doors
- No common Area Maintenance (CAM)
- Great Location close to the Big-I
- Tenant pays gas, electric, water, janitorial & maintenance



Property Snapshot



30,900+ estimated population within 87107 area



\$61,303
Average
Household
Income
within 87107
area



12,900+
estimated
households
within 87107
area

AREA TRAFFIC GENERATORS



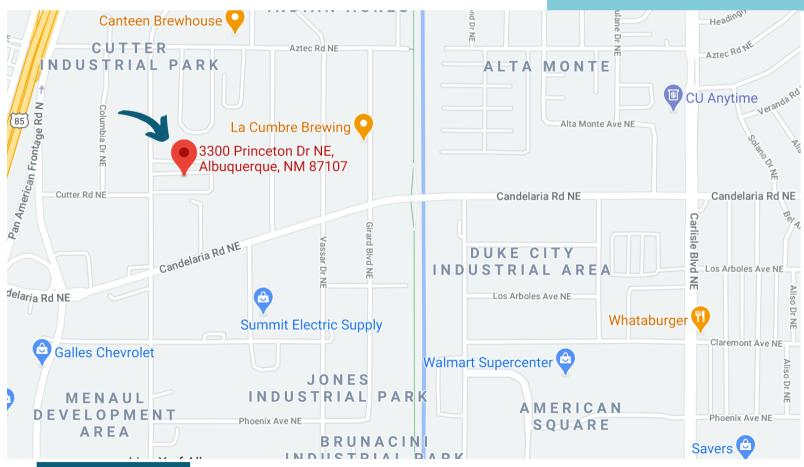








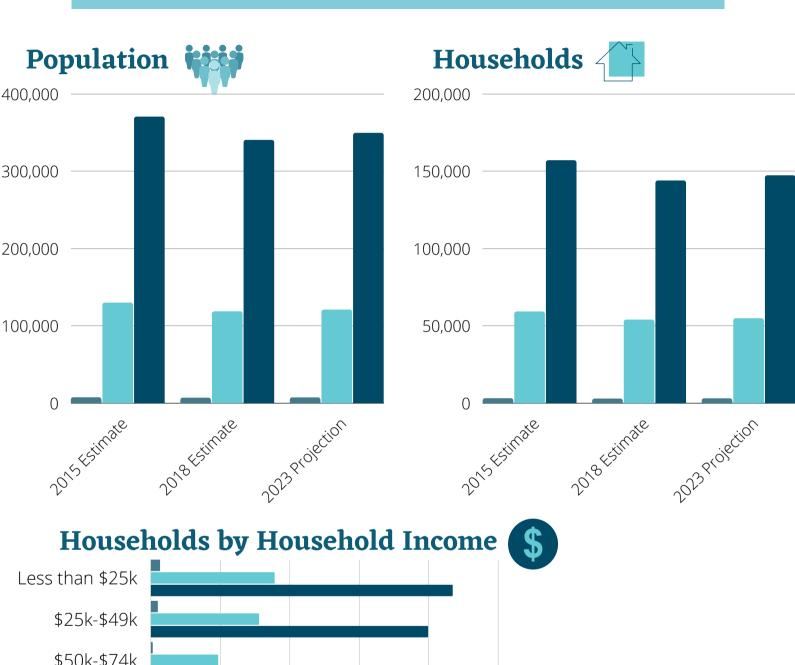


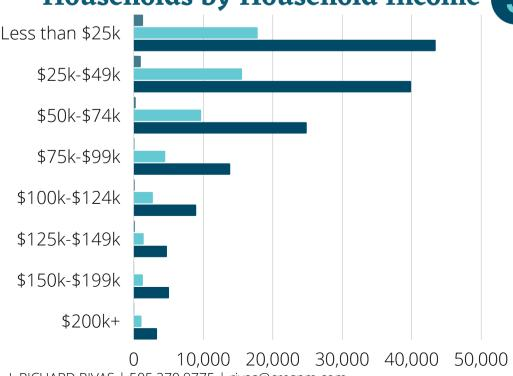






Demographics





1 Mile Radius———

3 Mile Radius

5 Mile Radius



J. RICHARD RIVAS | 505.270.9775 | rivas@cresnm.com

The information above has been obtained from sources we believe to be reliable; however, we do not accept any responsibility for its correctr

3300 PRINCETON NE, N-1

Floor Plan

